NEXA | www.nexaexperience.com





| CRAFTED FUTURISM DESIGN LANGUAGE

Signifying NEXA's endeavour to create the cars of tomorrow, the All-New XL6 features NEXA's Crafted Futurism Design Language. A work of art inspired by the future, the design language is exclusively crafted to match the refined taste of the NEXA customers. The design philosophy manifests itself across three pillars:

• NEXpression

A powerful expression that resonates in overall design. The All-New XL6 features signature design elements like the new bold Front Grille with Sweeping X-Bar Element, Quad Chamber LED Headlamps and an optional Dual-Tone body for a strong aesthetic appeal. The powerful stance is amplified by the strong shoulder lines that blend seamlessly into the Smoke Grey LED Tail lamps while the large Dual-Tone Machined-Finish R16 Alloys lend stability. All of these come together to ensure that the All-New XL6 is a head turner.

• NEXtech

Now indulge yourself with a car that is ready to go even before you get inside. The All-New XL6 comes with in-built Suzuki Connect that allows you to remotely turn on the air conditioning. With a host of comfort enhancing features such as the Ventilated Seats, 360 View Camera and the new SmartPlay Pro Infotainment System, the All-New XL6 caters to the modern buyer's every need and ensures every drive is cocooned in comfort.

• NEXperience

Exclusive NEXperiences that are at par with global standards to curate a truly international lifestyle for the ever-evolving NEXA customers.

| TIME TO INDULGE

Indulgence is not just a feeling; it is a state of mind. A privilege enjoyed by a few. It is taking out the time to unwind. To savour every moment. To appreciate the simple pleasures in life. It is listening to your favourite music and letting it envelop your senses or losing yourself in a good book. It is immersing yourself in a feeling that is unmatched and pure. Like going on a drive in the most comfortable car. The All-New XL6.



| A POWERFUL STATEMENT

Capture everyone's attention with an imposing Front Fascia and a sculpted profile that gives the All-New XL6 a dominating stance. Also available in a Dual-Tone Body Colour option for a strong aesthetic appeal, the All-New XL6 turns up the style quotient. Go for a drive and make your presence felt even from a distance with the All-New XL6.

Featuring a distinct new Front Chrome Grille with a Sweeping X-Bar that flows smoothly into the Quad Chamber LED Headlamps as LED DRLs, the All-New XL6 makes its presence felt. The distinct hood is complemented by aggressive shoulder lines that firmly highlight its body contours and seamlessly flow into the Smoke Grey LED Tail Lamps, carrying the powerful design from the front to the rear. Sporty Roof Rails, a Back Door Spoiler and the new Shark Fin Antenna radiate an unmistakable sense of style while the striking Dual-Tone Machined-Finish R16 Alloy Wheels evoke a sense of stability whenever you take it out for a spin.



ROOF RAILS SHARK FIN ANTE

| DESIGNED FOR YOUR COMFORT

Impressive design meets indulgent interiors in the All-New XL6. The Front Door Courtesy Lamps creates a welcoming environment from the moment you open the door, while the warm footwell lighting adds to the relaxed ambience. The sculpted Instrument Panel in premium Stone Finish accentuated by rich Silver Accents, perforated leatherette upholstery and soft touch elements lend the cabin a highly exclusive ambience.

The Ventilated Seats in the front row keep you comfortable no matter what the temperature is outside while the second row Captain Seats provide for optimum relaxation when you just want to sit back and unwind. The third row seats ensure that you never run out of space and can even be folded flat for additional boot space. No matter which seat you choose, the All-New XL6 allows you to relax, lean back and unwind as the landscapes pass by.

Keeping comfort in mind, the All-New XL6 comes with Automatic Climate Control that adjusts the cabin's temperature and lets you feel indulged in its truest sense while thoughtful elements such as the IR Cut Front Windshield and Dark Green UV Cut Glass keep you cool and protected from the heat and harmful UV rays.



\$



I INDULGE IN INNOVATION

in

II Far

The All-New XL6 caters to the ever-evolving needs of the NEXA customer by providing technologies that delight.

Equipped with the 360 View Camera, experience ease while parking and maneuvering through tight spaces. With multiple view modes including a Virtual 360 View, Approaching Object Detection (AOD) feature, steering based dynamic gridlines project the path so that you can experience the comfort of parking like never before.



| CONNECT TO INDULGE

An exclusive driving experience starts long before you get into the car and does not stop even when you get out of it. Now, always stay connected with the All-New XL6 with the in-built Suzuki Connect - An Advanced Telematics Solution that takes your connected car experience to a completely new level.

3

This connected technology has a suite of features that lets you remotely access the Air Conditioning System*, lock the car doors, get real-time status of the vehicle's movement, security and safety alerts as well as keep up with your vehicle's real-time health. The All-New XL6 can also be accessed through a compatible Smartwatch & Voice Connectivity through Suzuki Connect Skill for Amazon Alexa**.

Suzuki Connect is subscription based and a network dependent telematics solution.





I INDULGE IN INFOTAINMENT Intelligent and Indulgent. That's the kind of

ambience you can expect in the All-New XL6. Equipped with the new SmartPlay Pro (17.78cm) with an Advanced Voice Assistant and customisable screens, the All-New XL6 provides for a highly personalized experience.

It lets you call, text, play music and navigate using your Smartphone via Android Auto[#] and Apple CarPlay^{##} for seamless connectivity. The display also allows you to easily access important vehicle information and control features like Auto Door Lock/Unlock, Front Footwell Light, Tyre Pressure Monitoring System and more with just a touch.

**Apple and iPhone are trademarks of Apple Inc., registered in the U.S. and other countries. Apple CarPlay is a trademark of Apple Inc., Apple CarPlay is compatible with the iPhone models listed in the following link: http://www.apple.com/ios/feature-availability/#applecarplay. *Android Auto[™] extends the Android platform into the car in a way that's purpose-built for driving. It is designed to minimise distraction so you can focus on driving with Google[™] services like Google Maps[™] and Google Search[™]. Get the Android Auto app on Google Play[™]. *Android Auto is available in the countries listed at the following link: https://www.android.com/auto/#hit-the-road. *Most phones with Android 5.0+ work with Android Auto: https://support.google.com/androidauto/#6140477. *Android Auto, Google, Google Play and other marks are trademarks of Google Inc.





| INFORMATION AT A GLANCE

The All-New XL6 has a Multi-Information Display for instant access to vital vehicle information. You can track the fuel consumption, energy flow, trip details, driving range and individual tyre pressure. The Tyre Pressure Monitoring System (TPMS) displays the individual tyre pressure on your All-New XL6 and warns you in the event of a change in tyre pressure thereby ensuring optimum riding comfort and increasing your safety on the road.



| EXPERIENCE THE JOY OF DRIVING

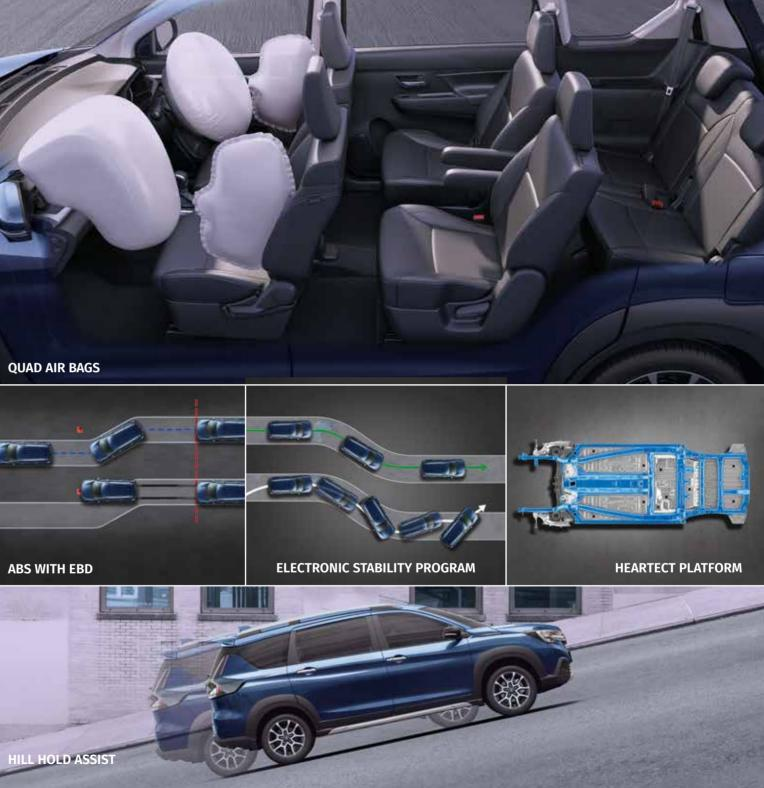
Experience indulgence at its full potential with the All-New XL6. It comes with the Next Generation K-Series 1.5L Dual let Dual VVT Petrol Engine with Progressive Smart Hybrid Technology that delivers a refined driving experience.

Choose between the proven 5-Speed Manual Transmission or the new 6-Speed Automatic Transmission that provides a smooth drive and comes with steering mounted Paddle Shifters for an engaging drive experience.

The XL6 is also available with factory fitted S-CNG in Zeta variant. It is equipped with dual inter-dependent Electronic Control Units (ECU) and an intelligent injection system to provide an air-fuel ratio that ensures optimum performance and a superior fuel efficiency, making it one of the eco-friendly mobility solutions with lower carbon emissions. S-CNG continues to deliver safety along with durability.

Image is only for illustration purposes. S-CNG Zeta variant has one fire extinguisher below co-driver seat for safety purposes.

For details on the functioning of air bag and other safety feature kindly refer to owner's manual of vehicle



I NEXA SAFETY SHIELD

The All-New XL6 indulges you with care when it comes to your safety. It is built on Suzuki's renowned HEARTECT platform with extensive usage of high tensile Steel for effective absorption and dispersion of crash energy.

It comes with a host of standard safety features such as 4 Airbags (Dual Front & Dual Front Seat Side) for your enhanced protection and with ESP and Hill Hold Assist. The Hill Hold Assist automatically activates while driving uphill and prevents your car from rolling backwards momentarily on an inclined slope while the ESP helps in improved vehicle control and stability.

In addition, the All-New XL6 has ISOFIX Child Seat Mounts, Speed Alert System, Driver and Co-driver Seat Belt Reminder, Rear Parking Sensors and many more features dedicated to your safety and comfort when on the move.



| EXPRESS YOUR STYLE


Flaunt your style with the wide range of body colour options available in the All-New XL6. It even features three dual-tone options for those who like to make a bold statement. No matter which colour you choose, you are bound to make an impression.

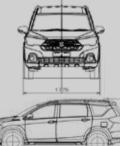


TECHNICAL SPECIFICATIONS			
	PETROL	CNG	
IS			
1)	4445	4445	
)	1775	1775	
laden)mm	1755	1755	
(mm)	2740	2740	
dius(m)	5.2	5.2	
pacity	6	6	
96	K15C Smart Hybrid	K15C	
c)	1462	1462	
encv***	20.97 (MT), 20.27 (AT) km/l	26.32 km/kg	
on Ratio	12.0+0.3	12.0+0.3	
		Petrol mode: 74 @ 6000	
@RPM)	75.8 @6000	CNG mode : 64.6 @ 5500	
		Petrol mode: 136 @ 4400	
n@RPM)	136.8 @4400	CNG mode : 121.5 @ 4200	
vpe	BS VI	BS VI	
Capacity (L)	45	Petrol: 45 CNG: 60 (Water Equivalent)	
Stop	√ 	-	
ne Regeneration	↓ ✓	-	
ing During Acceleration	✓ ✓	-	
RANSMISSION	Ŷ		
	2WD,FF	2WD,FF	
on	5MT/6AT	5MT	
011	3017041	JMI	
	Disc	Disc	
	Disc	Disc	
DN	Dialii	Diulli	
	Mac Pherson Strut & Coil Spring	Mac Pherson Strut & Coil Spring	
	Torsion Beam type & Coil Spring	Torsion Beam type & Coil Spring	
	Torsion beam type & con spring	Torsion beam type & con spring	
	195/60 R16	195/60 R16	
	195/00 K 10	195/00 K ID	
ht (kg)	1200(MT) 1225(AT)	1275 (MT)	
ht (kg)	1200(MT), 1225(AT)	1275 (MT)	
cle Weight (kg)	1740(MT), 1765(AT)	1810 (MT)	

FEATURE LIST						
	Zeta/Zeta AT/Zeta CNG	Alpha/Alpha AT	Alpha+/Alpha+ AT			
e with Sweeping X-Bar Element	√	1	1			
Skid Plates with Side Claddings	×	4	1			
Garnish with Chrome Insert hined-Finish R-16 Alloy Wheels	√ √	4	1			
LED Reflector Headlamps		√ √	✓ ✓			
Daytime Running Lamps (DRLs)		√ √	×			
Day time Ruming Lamps (DRLS) D Tail Lamps with Light Guide		- -				
Door Handles	· · ·	√	· ·			
Outside Mirrors with Integrated Turn Signal Lamp	· · ·	- -	✓ (Monotone)			
Itside Mirrors with Integrated Turn Signal Lamp	-	-	✓ (Dual Tone)			
ina	1	1	(but fonc)			
ler	-	-	1			
v Colour	-	-	✓ (Option)			
nt on Fender Side Garnish	-	-	✓			
iss Black Finish	-	1	1			
ed Flat Bottom Steering Wheel	-	√	1			
erette Seats'	-	√	1			
y Mirror Illumination	-	√	1			
v Interiors	√	√	√			
ooard with Premium Stone Finish and Rich Silver Accents	1	1	1			
ble Driver Seat	1	√	✓			
Captain Seats with One-Touch Recline and Slide	√	4	√			
with 50:50 Split and Recline	√	√	√			
with 3rd Row Flat Fold	1	√	√			
with Utility Box (Front Row)	√	√	√			
dual Armrests	√	√	1			
drests in Front Row, 2nd Row and 3rd Row	~	4	√			
Inside Door Handles	1	1	√			
age Board	✓(Except CNG)	4	1			
l Console with Map Lamp and Sunglass Holder	<i>√</i>	√	1			
ouch Roof Lining	~	4	1			
r Trim Armrest	√	√	1			
LUSTER	1	1	1			
red TFT						
ator	√(MT only)	√(MT only)	√(MT only)			
ination*	√ √	√ √	✓ ✓			
	¥	√ √	v 			
rature Gauge	×	√ √	×			
ion (Instantaneous and Avg)*	¥	√ √	✓ ✓			
pty* Varning		* *	×			
ing Lamp		v √	v √			
lisplay	-	-				
Fuel Gauge	✓(CNG only)	-	-			
e Time	✓(CNG only)	-	-			
e mine	• (CNU OILLY)		-			

	Zeta/Zeta AT/Zeta CNG	Alpha/Alpha AT	Alpha+/Alpha+ AT
COMFORT & CONVENIENCE			
Auto AC Fuel Change Over Switch with Illumination	√ √(CNG Only)	✓ _	✓
Ventilated Seats (Dr/Co-Dr)	- (CNG ONLY)	-	 √
2 nd Row Roof Mounted AC with 3 Stage Speed Control	√	√	√
Auto Headlamps with Follow Me Home and Lead Me to Vehicle Engine Push Start/Stop with Smart Key	-	√ √	√
Bottle Holders (In Each Row)	✓ ✓	√	↓ ↓
Air-Cooled Twin Cup Holder (Console)	√	√	√
Smart Key	√	√	√
Cruise Control	√ 	√	√
Accessory Socket (12V) with Smartphone Storage Space (Front Row and 2nd Row) Accessory Socket (12V) 3rd Row	v 	√ √	V V
Front/Rear Power Windows	v √	√	↓ ✓
Auto Up/Down Power Window (Driver)	√	√	√
Day & Night Adjustable IRVM	√	√	1
Power, Tilt and Telescopic Steering Rectrically Adjustable ORVMs	V	√	1
Electrically Foldable ORVMs		√(Key Sync)	√(Key Sync)
Cabin Lamp	√	√ (ney syne)	√ v (ney syne)
Door Courtesy lamp (Fr)	1	√	1
Footwell Illumination (Fr)	~	√	√ (
R Cut Front Windshield JV Cut Side Glasses and Quarter Glass	-	¥ 	v
NFOTAINMENT SYSTEM			
7.78 cm SmartPlay Pro Touchscreen Infotainment System	-	√	√
17.78 cm SmartPlay Studio Touchscreen Infotainment System	√	-	-
Dnboard Voice Assistant (Wake-up through ""Hi Suzuki"" with Barge-in Feature)	-	1	1
Android Auto" & Apple CarPlay" Bluetooth Connectivity	×	✓ ✓	×
Speakers	4	4	4
Weeters	2	2	2
USB Connectivity	√ √	1	1
Steering Mounted Audio and Calling Controls Remote Control (Through App)	√ √	¥	V V
SAFETY & SECURITY			
Quad Airbags (Dual Front + Dual Front Seat Side)	√	√	√
360 View Camera	-	√	√
Tyre Pressure Monitoring System	-	_	4
Reverse Parking Sensors ABS with EBD and Brake Assist	×	* 	v 1
SP with Hill Hold	√ 	√	√
Engine Immobilizer	√	√	√
ISOFIX Child Seat Anchorages (2nd Row Seats)	✓ ✓	√	√
Seat Belt Pre-tensioner with Force Limiters (Dr.+Co-Dr.)	×	√	√ (
Seat Belt Reminder Lamp with Buzzer (Dr.+Co-Dr.) Front Seat Belt Height Adjuster	×	↓ √	v 1
Pinch Guard Power Window (Driver)		√	√
High Speed Alert System ¹	√	√	√
Speed Sensitive Auto Door Lock	✓ ✓	√	√
Security Alarm	×	√	√ (
Central Locking LED Front Fog Lamps	×	* 	v 1
LED High Mount Stop Lamp	√	√	↓ ✓
Rear Wiper & Washer	√	√	4
Rear Defogger	√	√	1
Dual Horn	√ 	√	1
Heartect platform	V	√	√
SUZUKI CONNECT **	Zeta/Zeta AT/Zeta CNG	Alpha/Alpha AT	Alpha+/Alpha+ AT
SAFETY AND SECURITY Emergency Alerts	1	1	1
Breakdown Notification	✓	√	√
itolen Vehicle Notification and Tracking	√ √	√ √	1
ow Away Alert and Tracking ieo-Fence	v v	√ √	√ √
Time Fence	1	√	1
alet Alert RIPS AND DRIVING BEHAVIOUR	√ 	√	V
rip Summary	1	√	1
Driving Behaviour	1	1	1
Share Trip History Area Guidance Around Destination	v v	√ √	√ √
/ehicle Location Sharing	√	√	1
ALERTS AND NOTIFICATIONS Diverspeed		1	1
Seatbelt	· ·	✓	×
AC Idling	1	√	1
Trip (Start & End) .ow Fuel & Low Range	√ √	√ √	√ √
Dashboard View	1	√	√
REMOTE FUNCTIONS Door Lock/Cancel Lock			1
AND ISB NO OR CITUS	v v	√ √	√ √
Hazard Light ON/OFF	1	√	1
Iazard Light ON/OFF Ieadlight OFF	√	√ √	√ √
tazard Light ON/OFF leadlight OFF Jarm			1
Hazard Light ON/OFF Headlight OFF Alarm mmobilizer Request	√ √		1
Jazard Light ON/OFF Bealight OFF Jarm mmbilizer Request Jattery Health Emote AC	√ √ √(AT)	√(AT)	√(AT)
Jazard Ljuht ON /OFF leadlight OFF laam mobilizer Request attery Health lemote AC martwatch Connectivity	1	√(AT) √	√(AT) ✓
Iazard Lipit ON/OFF Headlight OFF Harm mobilizer Request Attery Health Hemote AC Wint Connect Skill for Amazon Alexa****	1	√(AT) ✓ ✓	√(AT) ✓ ✓
Haard Light ON/OFF Headlight OF Alarm Marm Battery Health Remote AC Suzuki Connect Skill for Amazon Alexa****	1	✓(AT) ✓ ✓ ISOFIX CHILD SEAT	√ √
tazard Lipti ON/OFF teadlight OF Jarm monbilizer Request attery Health teenote AC NEXA NEXA SUZUKI-TECT BODY	1	√ √	ANCHORAGES
azard Lipt ON/OFF eadight OF Jarm mobilizer Request attery Health emode AC matwatch Connectivity wurk Connect Skill for Amazon Alexa**** NEX A	1	✓ ✓ ISOFIX CHILD SEAT	ANCHORAGES





100 mm -----_____

(√) Available, (−) Not Available.

BID: (-1) Available. (--) Not Available. all binchure clore may vary from brochver image. "Some part of the learther appointed upholdary will primare media meansite. Stored, CMB." The range not applicable for CMB which, Low Held poly CMB and CMB. The clored of the clored of the clored of the learther appointed in the CMB which are set SNI for Amana Alexa, and its clored CMB. "The clored of the clored of the clored of the clored mana, Alexa, and all clored marks of the clored of the clored of the clored of CMB." SRI Mana, Alexa, and all clored of the clored mana, Alexa, and all clored marks of the clored of the clored of the clored of CMB. "SRI mana, Alexa, and all clored marks of the clored mana, Alexa, and all clored marks of the clored marks of the clored start of the clored o